MODEL

DEFLECTION CURVED,

ADJUSTABLE BLADES

☐ 1C - ALUMINUM SINGLE

INSTALLATION

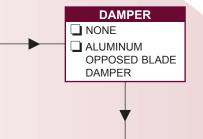
- SURFACE MOUNTED
 WITH BORDER SCREW HOLES
- ☐ LAY-IN, NO SCREW HOLES

 NECK W X H MUST BE ORDERED


 AS FOLLOWS:

MODULE SIZE	NOM NECK SIZE
12 X 12	10 X 10
12 X 24	10 X 22
24 X 24	22 X 22

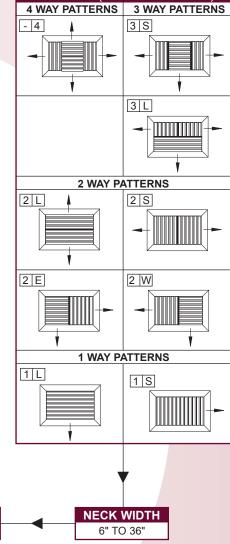
LAY-IN WITH ALUMINUM
EXTENSION PANEL. ORDER
MODULE SIZE & NECK SIZE (MAX
NECK SIZE = MODULE SIZE - 4")



PATTERNS (as viewed from face)



Model 1C Pattern 3S Shown





- ARCTIC WHITE
- OPTIONAL ANEMOSTAT COLORS
- ☐ CUSTOM COLOR MATCH
- MILL FINISH
 (ALUMINUM ONLY)
- NATURAL ANODIZED (ALUMINUM ONLY)

